

Alleghany COVID-19 Situation Update

January 28th, 2022

COVID-19 Updates & Important Points

COVID-19 Data At-A-Glance

Additional information about each measure can be found in this report.

| Alleghany New Cases (Jan 20-Jan 26) | Alleghany Positivity Rate (Jan 16-Jan 22) | Alleghany COVID-19 Deaths (To date) | Current Regional Hospitalizations (As of 1/27/22) | Alleghany Percent Vaccinated w/ 2 doses or One Dose of J&J (As of 1/27/22) |
|----------------------------------------|-------------------------------------------------|-------------------------------------------|------------------------------------------------------------|-------------------------------------------------------------------------------------|
| 108 | 31.8% | 12 | Increased | 61% |

COVID-19 cases are increasing locally and transmission remains high for Alleghany county as of 1/27/2022: (CDC COVID Data Tracker). The sharp increase in cases is due to the Omicron variant which is able to spread very easily from person to person. It is safe to assume the majority of the cases are the Omicron variant locally. The majority of COVID-19 cases, hospitalizations and deaths are among those who are unvaccinated.

As we continue to see the pandemic response evolve, we are actively prioritizing case investigation and leaning into the use of digital tools including automated



We are currently experiencing very high community transmission and a large increase in COVID-19 cases due to the Omicron variant. This is the highest number of cases and increase in trends than we have ever experienced during this pandemic. We urge everyone to take precautions and actions now to limit the spread of the virus.

text and email messaging to deliver isolation and quarantine guidance to all individuals affected by COVID-19. We continue to prioritize more comprehensive outreach to certain settings because of transmission risk, and this will continue to evolve as updated guidance is released.

What can you do to slow the spread?

- Get vaccinated and if you are eligible, get a booster
- If you test positive or are exposed to COVID-19, follow the CDC guidelines for isolation and quarantine.
- If you're sick, stay home and get a test. Do not go to the Emergency Department for just COVID-19 testing.
- If you have COVID-19 and exposed someone, please tell them. Anyone who has been exposed to COVID-19 should take the actions outlined in the <u>CDC Guidelines for isolation and quarantine</u>.
- Wear a well-fitted mask, especially in indoor public places.



Vaccines are the best protection we have against COVID-19. The vaccine is free, safe and effective at preventing severe outcomes. We encourage anyone who is unvaccinated to get a vaccine to protect yourself, loved ones and the community. We offer walk-in hours Monday through Friday 1:00-4:00pm for those wanting to complete the initial series of vaccines.

COVID-19 vaccine booster doses are available for all COVID-19 vaccines. They will increase your immune response and extend your protection. If you are eligible, we encourage you to

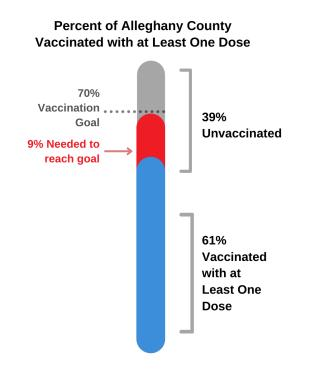
get a booster as soon as possible. Everyone ages 12 and older can get a booster shot:

- 5 months after your 2nd dose of the Moderna vaccine; or
- 2 months after your single dose of Johnson & Johnson's vaccine.

If you are experiencing COVID-19 symptoms or have been exposed to someone who has COVID-19, get tested. We offer drive-thru testing Monday through Friday 8:30-10:00am, no appointment is needed. For more information about testing, <u>visit our website</u>.

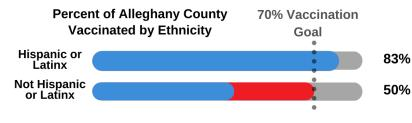


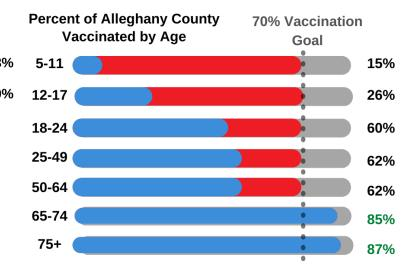
County-specific race, ethnicity and age data are from the <u>NCDHHS COVID-19 Vaccination Dashboard</u>, - (All vaccine demographic data are current as of 1/27/2022 at 12:00pm).



8,843 Vaccines Administered by AppHealthCare in Alleghany County as of 1/27/2022.

| Percent of Population by Race Vaccinated with at Least One Dose | | | | |
|--------------------------------------------------------------------|-----|--|--|--|
| American Indian or Alaskan Native | 0% | | | |
| Asian | 0% | | | |
| Black or African American | 0% | | | |
| Native Hawaiian or Other Pacific Islander | 0% | | | |
| Other | 28% | | | |
| White | 45% | | | |





North Carolina COVID-19 Updates

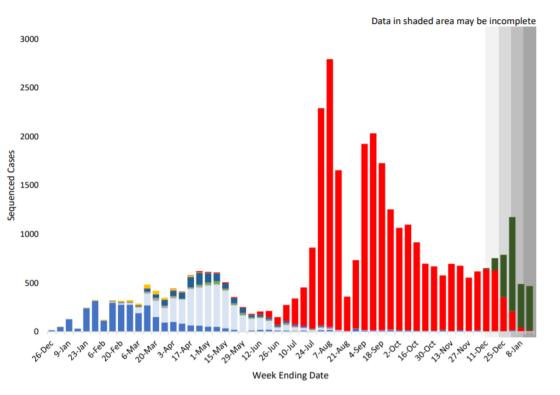
North Carolina State Synopsis

Data is from <u>COVID-19 State Profile Report</u>, provided by White House COVID-19 Team, Joint Coordination Cell, Data Strategy and Execution Workgroup - (*All data is current as of 1/21/2021*)

| | LAST WEEK | CHANGE FROM PREVIOUS WEEK | |
|--------------------------------------------------------|------------------|---------------------------------------|--|
| RATE OF NEW COVID-19 CASES PER 100,000 | 1,924 | +26% | |
| NUCLEIC ACID AMPLIFICATION TEST (NAAT) POSITIVITY RATE | 32.5% | +2.4% | |
| NEW CONFIRMED COVID-19 HOSPITAL ADMISSIONS / 100 BEDS | 19.0 | +9% | |
| RATE OF NEW COVID-19 DEATHS PER 100,000 | 2.5 | +51% | |
| COMMUNITY TRANSMISSION LEVEL | HIGH TRAI | HIGH TRANSMISSION | |
| PEOPLE RECEIVED AT LEAST 1 DOSE | 8,404,210 people | 80.1% of total pop. | |
| PEOPLE 5-11 RECEIVED AT LEAST 1 DOSE | 238,462 people | 26.7% of 5-11 pop. | |
| PEOPLE 12+ RECEIVED AT LEAST 1 DOSE | 8,164,627 people | 90.9% of 12+ pop. | |
| PEOPLE FULLY VACCINATED | 6,084,054 people | 58.0% of total pop. | |
| PEOPLE 12+ FULLY VACCINATED | 5,930,960 people | 66.0% of 12+ pop. | |
| PEOPLE 65+ RECEIVED BOOSTER | 551,277 people | 37.0% of fully vaccinated 65+ pop. | |

COVID-19 Variants Detected in North Carolina by Week

Data is from North Carolina Department of Health and Human Services' COVID-19 Surveillance Study. (Data is current as of 1/27/2022 at 4:00pm)



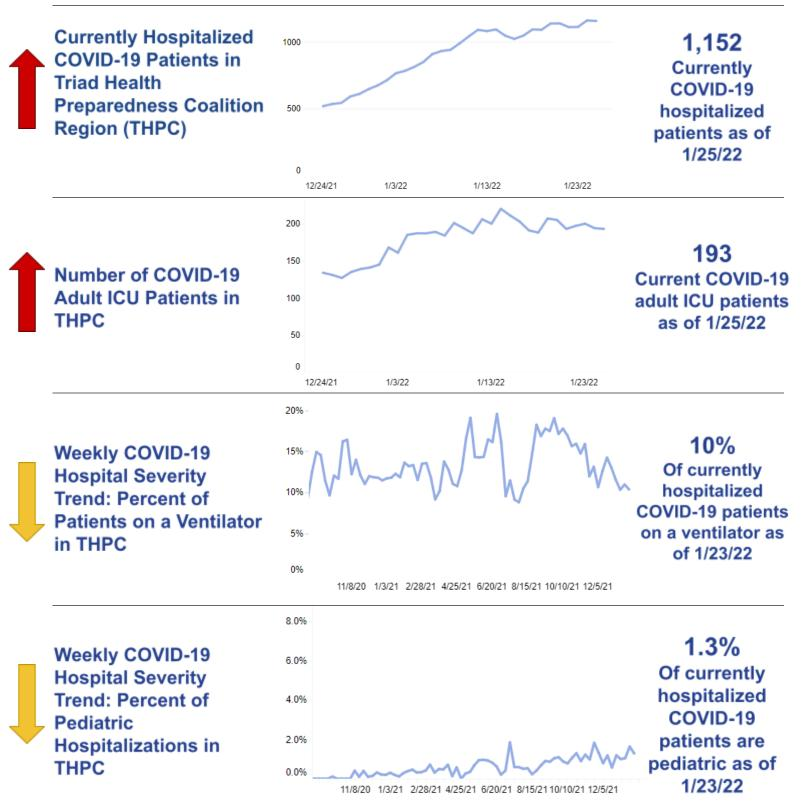
What COVID-19 variants are being detected in North Carolina?

The Omicron variant seems to spread more easily and quickly than other variants, which may lead to more cases of COVID-19. Current COVID-19 vaccines are expected to protect against severe illness, hospitalizations, and deaths from the Omicron variant.The best way to protect yourself is by getting a COVID-19 Vaccination, and booster once eligible.

Regional COVID-19 Hospitalization Data

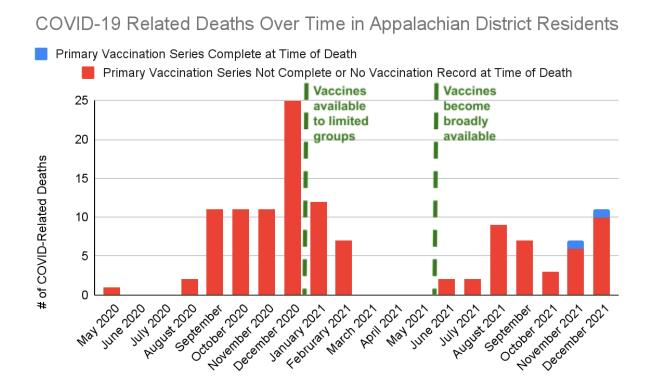
The hospitalization data reflected includes Alleghany County. All hospitalization data is from <u>NCDHHS'</u> <u>Hospitalization Data Dashboard</u>. (All data is current as of 1/27/2022 at 2:00 pm)

CapRAC - Capital Region Healthcare Preparedness Coalition DHPC - Duck Healthcare Preparedness Coalition EHPC - Eastern Healthcare Preparedness Coalition MAHPC - Mountain Area Healthcare Preparedness Coalition MCRHC - Nid Carolina Regional Healthcare Coalition MHPC - Metrolina Healthcare Preparedness Coalition SHPR - Southeastern Healthcare Preparedness Coalition THPC - Triad Healthcare Preparedness Coalition

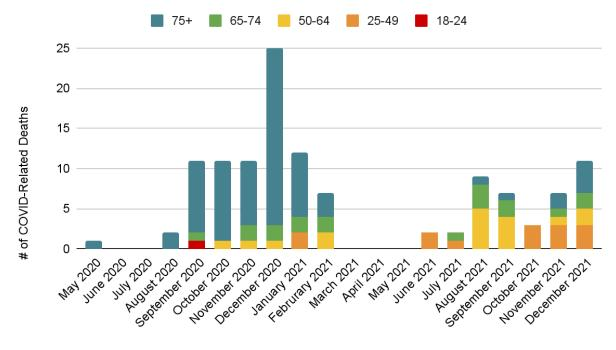


Monthly COVID-Related Deaths in the Appalachian District

The data reflected includes COVID-19 related deaths for residents of Alleghany, Ashe and Watauga counties combined. Data is collected from hospital reports (*All data is current as of 1/6/2022 at 9:00 am*)

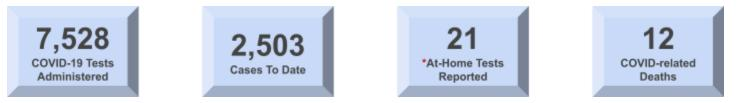


COVID-19 Related Deaths in Appalachian District Residents by Age



Alleghany County COVID-19 Case Updates

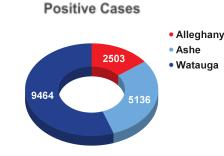
Cases to Date in Alleghany County: (All data is current as of 1/27/2022 at 9:00 am- Cumulative case counts may decrease or fluctuate due to ongoing reconciliation of data sets and elimination of duplicate data.)



*At-Home tests, while they provide valuable information regarding COVID status and potential spread, are reportable to NCDHHS as suspected cases and are thus not included in our cases to date.

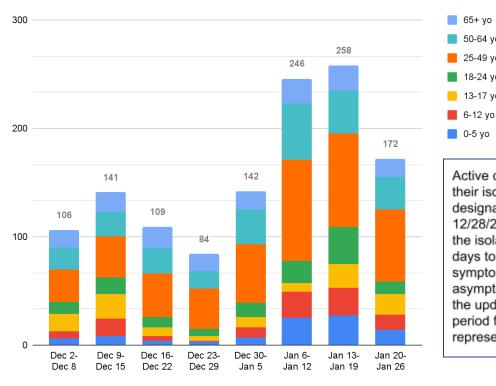
If you have COVID-19 symptoms or have been exposed to someone with COVID-19 (regardless of whether or not you have symptoms), we recommend you be tested.

AppHealthCare offers free drive-up testing. Refer to our website for more information and FAQs regarding getting tested for COVID-19.

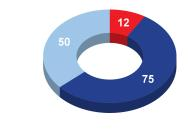


Active Cases/Week Broken Down by Age Group

Alleghany County



COVID-19 Deaths



 Alleghany Ashe

Watauga

Active cases include those in their isolation period within the designated time frame. On 12/28/2021 the CDC reduced the isolation period from 10 days to 5 days, starting from symptom onset, or test date if asymptomatic. The data reflects the updated 5-day isolation period for all date ranges represented.

65+ yo

50-64 yo

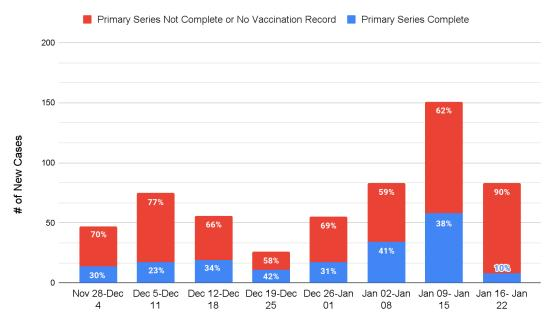
25-49 yo

18-24 yo 13-17 yo <u>Click here to view COVID-19 case and trend distribution by demographic groups for Alleghany</u> <u>County.</u>

Alleghany County COVID-19 Case Trends

New Cases per Week by Vaccination Status

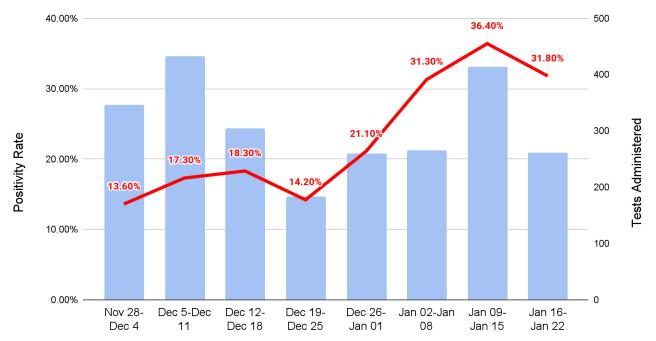
Alleghany County



This figure shows the proportion of new cases who have completed at least their primary vaccination series at the time of infection. This means that they received their first dose in a single dose series or 2nd dose in a 2 dose series at least 14 days prior to infection. Cases who only have one dose of a two dose primary series, were vaccinated less than 2 weeks prior to illness, or who have no record of vaccination available are represented in red.

Tests Administered Vs Positivity Rate

Alleghany County



Active Clusters and Outbreaks in Alleghany County

An outbreak is defined as two or more laboratory confirmed cases within a 14 day period in a congregate living setting. A cluster is defined as a minimum of five cases within a 14-day period and plausible epidemiologic linkage between cases. An outbreak or cluster is considered active until 28 days have passed with no newly identified cases. Additional information on the <u>definitions of outbreaks</u> and clusters is provided by the North Carolina Department of Health & Human Services.

As our processes continue to evolve in response to the pandemic, we will be shifting to providing updated links to the <u>NC DHHS Cluster and Outbreak reports</u>, in which active clusters and outbreaks in congregate living and educational settings in our district can be viewed. This change will be effective with the February 4th Situation Update.

| County | Setting Name | Setting Type | Active Cases | Cumulative Cases | Latest Positive Result |
|---------------------------------------------------------------------------|--------------|--------------|-----------------|---------------------|---------------------------|
| *There are no active clusters/outbreaks in Alleghany county at this time. | | | | | |

(Cluster and outbreak data is current as of 1/26/2022 at 9am)

Alleghany (336) 372-5641 | Ashe (336) 246-9449 | Watauga (828) 264-4995 AppHealthCare COVID-19 Call Center: (828) 795-1970 General COVID-19 Questions: preparedness@apphealth.com Media inquiries: media@apphealth.com www.AppHealthCare.com and follow us on Facebook & Twitter

